# ALPENINO

# 25kg/24h with 8kg bin - Air-cooled - Hollow Cubes

# **ALPENINOX**

### Ice Cuber 25kg/24h with 8kg bin - Aircooled - Hollow Cubes

ITEM #		
MODEL #		
NAME #		
SIS #		
AIA#		



730008 (IMF28A)

Ice maker, hollow cube, 25kg/24h, 8kg ice collection bin included, air-cooled (R452a)

### **Short Form Specification**

### Item No.

Plastic flap on the front, top and sides in 304 AISI stainless steel. The ice-making method (paddle system) guarantees hygienically pure hollow ice cubes that are resistant to melting. The paddle system technology grants optional performance even in case of hard water supply. Ice productivity is not affected by limestone. R452A refrigerant. Air cooled. Container capacity Kg: 8.

### **Main Features**

- Fully automatic in operation.
- · Model available in air-cooled version.
- Complies with main international certification bodies and is CE marked.
- Compact dimensions of the ice cubers make them highly suitable for any location, particularly those where space is at a premium.
- Ice-making technology (paddle system) guarantees compact, hygienically pure ice cubes and guarantees great performance even in case of hard water supply.
- Water consumption and productivity calculated using 15°C water temperature and 21°C ambient temperature.

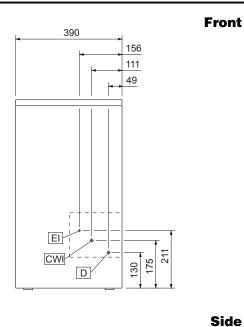
### Construction

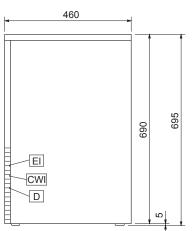
- Plug as standard (schuko type).
- AISI 304 stainless steel exterior.
- The ice-making method guarantees ice cubes that quickly cool the drinks down.
- Reliability guaranteed by the quality of the construction materials used (plastic flap on the front, top and sides in 304 AISI stainless steel) and the sophisticated product and process technology involved.
- 5mm feet.
- Environmentally friendly: R452a as refrigerant gas.

**APPROVAL:** 

# **ALPENINOX**

## **Ice Cuber** 25kg/24h with 8kg bin - Air-cooled - Hollow Cubes

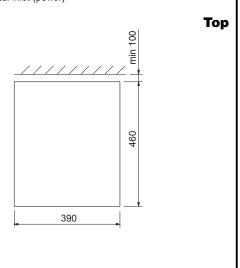




CWI1 = Cold Water inlet 1 (cleaning)

= Drain

El = Electrical inlet (power)



### **Electric**

Supply voltage:

730008 (IMF28A) 220-240 V/1N ph/50 Hz

Electrical power max.: 0.31 kW

**Capacity:** 

Bin capacity: 8 kg

**Key Information:** 

**External dimensions, Width:** 390 mm **External dimensions, Depth:** 460 mm **External dimensions, Height:** 695 mm Net weight: 38 kg Output: 25 kg/day Kind of cube: Ice Cube 20 g

**Refrigeration Data** 

Side

Refrigerant type: R452A

